KS2 SATs Assessment Parent and Carer Information Sheet



Chapters

1	Assessment and Reporting	page 3
2	Scaled Scores	page 3
3	Scaled Score Examples	page 3
4	Higher-Attaining Pupils	page 4
5	The Tests	page 4
6	Reading	page 5
7	Reading: Sample Questions	page 5
8	Spelling, Punctuation & Grammar	page 6
9	Spelling, Punctuation & Grammar: Sample Questions	page 6-7
10	Mathematics	page 7
1	Mathematics: Sample Questions	page 8-9
12	How to Help Your Child	page 10
13	How to Help Your Child with Reading	page 10
14	How to Help Your Child with Writing	page 11
15	How to Help Your Child with Maths	page 11



1 Assessment and Reporting

As of 2014, the 'old' national curriculum levels (e.g. level 3, 4, 5) were abolished as set out in government guidelines.

The 2014 curriculum is rigorous and sets noticeably higher expectations than previous curricula, which is why all schools have had to work hard to meet and adapt to it since its introduction.

Since 2016, test scores have been reported as 'scaled scores'.

2 Scaled Scores

What is meant by 'scaled scores'?

It is planned that 100 will always represent the 'national standard'.

Each pupil's raw test score will therefore be converted into a score on the scale, either at, above or below 100.

Using the scaled score, the lowest a child can score is 80, with the highest being 120.

A child who achieves the 'national standard' (a score of 100) will be judged to have demonstrated sufficient knowledge in the areas assessed by the tests.

Each pupil receives:

- a raw score (number of raw marks awarded);
- a scaled score in each tested subject;
- confirmation of whether or not they attained the national standard.

3 Scaled Score Examples

On publication of the test results in July:

- a child awarded a scaled score of 100 is judged to have met the 'national standard' in the area judged by the test;
- If a child's score is close to 120, they are working beyond (or above) the expected national standard.
- a child's score is close to 80, they are judged to have not yet met the national standard and performed below the expectation for their age.





4 Higher-Attaining Pupils

In the past, Key Stage 2 tests were aimed at children achieving levels 3–5 (with a national expectation to reach at least level 4).

This meant that additional level 6 tests were produced for children who demonstrated higher than expected attainment (above level 5).

Under the new system, there are not any separate tests for the most-able children.

Instead, each test will have scope for higher-attaining pupils to show their strengths.

This means that some questions towards the end of the tests may be more difficult for many children but they should be encouraged to attempt as much of the test as they are able to.

5 The Tests

Key Stage 2 SATs take place nationally in the week commencing 14th May 2018.

Statutory tests will be administered in the following subjects:

- Punctuation, Vocabulary and Grammar (45 minutes)
- Spelling (approximately 15 minutes)
- Reading (60 minutes)
- Mathematics
 - Paper 1: Arithmetic (30 minutes)
 - Paper 2: Reasoning (40 minutes)
 - Paper 3: Reasoning (40 minutes)

The biennial science sampling tests will take place in June 2018, but only selected schools will be involved.

All tests are externally marked.

As in recent years, writing will be teacher assessed internally. The revised 'pupil can' statements for English writing place a greater emphasis on composition and the statements that relate to the more 'technical' aspects of English writing (grammar, punctuation and spelling) have been made less prescriptive.



visit twinkl.com



The reading test consists of a single test paper with three unrelated reading texts. Children are given 60 minutes in total, which includes reading the texts and answering the questions.

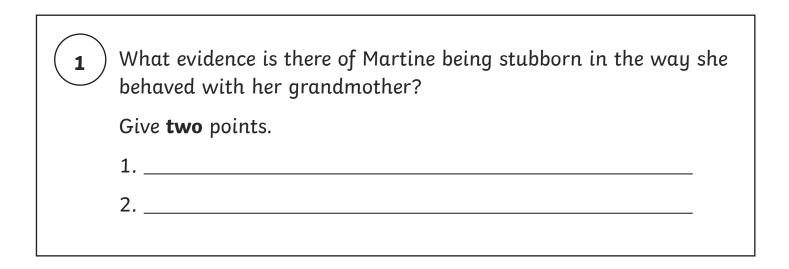
A total of 50 marks are available.

Questions are designed to assess the comprehension and understanding of a child's reading.

During the reading paper, a child's inference and deduction skills are thoroughly tested. They will also be expected to answer questions on authorial choices, explaining why an author has chosen to use particular vocabulary, grammar and text features.

Some questions are multiple choice or selected response; others require short answers and some require an extended response or explanation.

7 Reading: Sample Questions



Look at the paragraph beginning: One of the victims...

What does the word **invaders** suggest about the humans arriving on Mauritius?



1



8 Spelling, Punctuation and Grammar

A spelling test is administered containing 20 words, which lasts approximately 15 minutes.

A separate test is given on grammar, punctuation and vocabulary.

This test lasts for 45 minutes and requires short answer questions including some multiple choice.

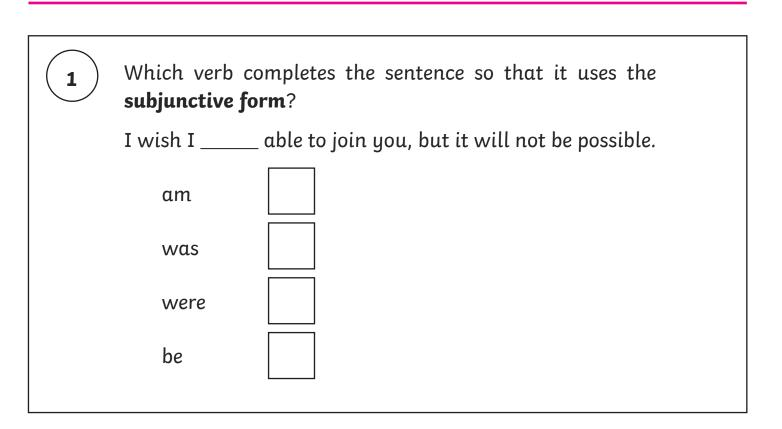
Marks for these two tests are added together to give a total for grammar, punctuation and spelling.

9 Spelling, Punctuation and Grammar: Sample Questions

Tick to show whether each sentence is active or passive .				
Sentence	Active	Passive		
Otters live in clean rivers.				
Fish are eaten by otters.				
Usually, otters are playful creatures.				



visit twinkl.com



10 Mathematics

The mathematics tests have undergone the biggest change in recent years.

Children will sit three tests: paper 1, paper 2 and paper 3.

Paper 1 is for arithmetic lasting for 30 minutes, covering calculation methods for all operations, including use of fractions, percentages and decimals.

Questions gradually increase in difficulty. Not all children will be expected to access some of the more difficult questions later in the paper.

Papers 2 and 3 cover problem solving and reasoning, each lasting for 40 minutes.

Pupils will still require calculation skills but will need to answer questions in context and decide what is required to find a solution.

Page 7 of 11





11 Mathematics: Sample Questions

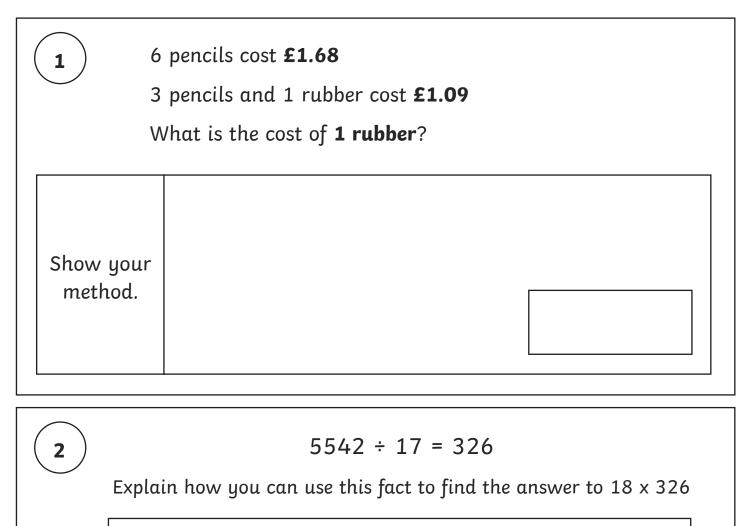
Maths Paper 1: Arithmetic

1.	3.005 + 6.12 =	
		\bigcirc
2.	43 1118	
		\bigcirc





Maths Paper 2/Paper 3: Reasoning





12 How to Help Your Child

- First and foremost, support and reassure your child that there is nothing to worry about and that they should always just try their best. Praise and encourage!
- Ensure your child has the best possible attendance at school.
- Support your child with any homework tasks.
- Reading, spelling and arithmetic (e.g. times tables) are always good to practise.
- Talk to your child about what they have learnt at school and what book(s) they are reading (the character, the plot, their opinion).
- Make sure your child has a good sleep and healthy breakfast every day!

13 How to Help Your Child with Reading

Listening to your child read can take many forms:

- First and foremost, focus on developing an enjoyment and love of reading.
- Enjoy stories together reading stories to your child is equally as important as listening to your child read.
- Read a little at a time but often, rather than rarely but for long periods of time!
- Talk about the story before, during and afterwards discuss the plot, the characters, their feelings and actions, how it makes you feel, predict what will happen and encourage your child to have their own opinions.
- Look up definitions of words together you could use a dictionary, the Internet or an app on a phone or tablet.
- All reading is valuable it doesn't have to be just stories. Reading can involve anything from fiction and non-fiction, poetry, newspapers, magazines, football programmes, TV guides.

Page 10 of 11

• Visit the local library - it's free!





visit twinkl.com

14 How to Help Your Child with Writing

- Practise and learn weekly spelling lists make it fun!
- Encourage opportunities for writing such as letters to family or friends, shopping lists, notes or reminders, stories and poems.
- Write together be a good role model for writing.
- Encourage use of a dictionary to check spelling and a thesaurus to find synonyms and expand vocabulary.
- Allow your child to use a computer for word processing, which will allow for editing and correcting of errors without lots of crossing out.
- Remember that good readers become good writers! Identify good writing features when reading (e.g. vocabulary, sentence structure and punctuation).
- Show your appreciation: praise and encourage, even for small successes!

15 How to Help Your Child with Maths

- Play times tables games.
- Play mental maths games including counting in different amounts, forwards and backwards.
- Encourage opportunities for telling the time.
- Encourage opportunities for counting coins and money; finding amounts or calculating change when shopping.
- Look for numbers on street signs, car registrations and anywhere else!
- Look for examples of 2D and 3D shapes around the home.
- Identify, weigh or measure quantities and amounts in the kitchen or in recipes.
- Play games involving numbers or logic, such as dominoes, card games, darts, draughts and chess.

